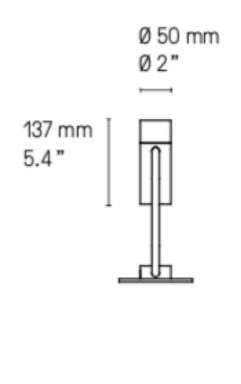
LINK

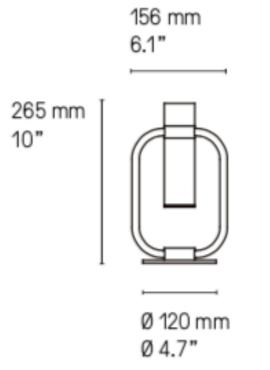
Simple and minimalist, the Link collection frames the light. Depending on the position of the light, the refined line can be fitted vertically or horizontally.

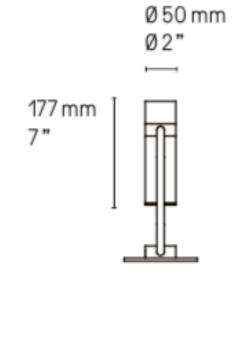
Custom dimensions available upon request.



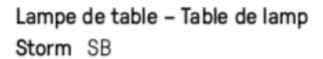






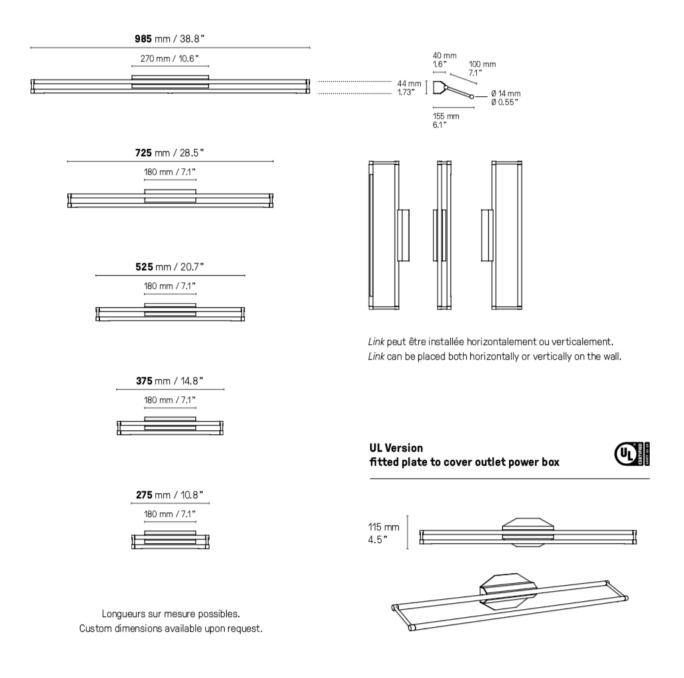








Lampe de table - Table lamp Storm glass SG



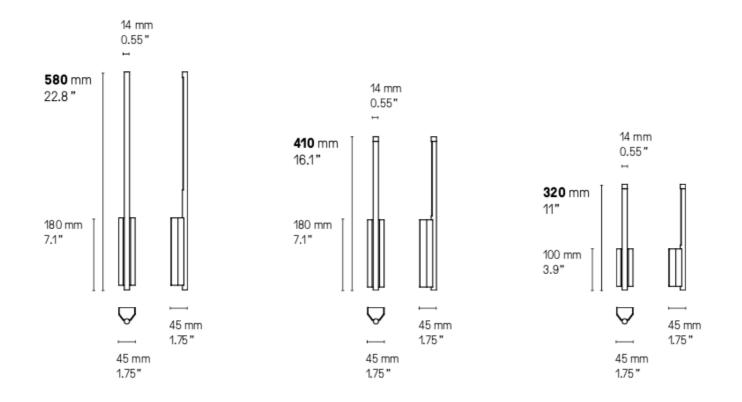
Description Features

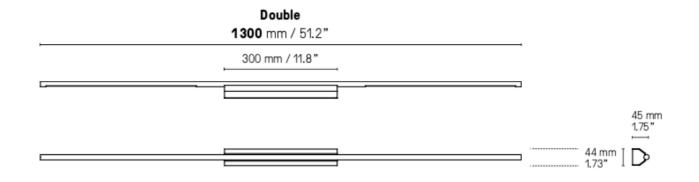
Cette applique est réglable sur 2 axes. Le tube avant, dans lequel se trouve la LED tourne afin de diriger la lumière dans n'importe quelle direction. L'ensemble formant un cadre peut également pivoter de haut en bas si l'applique est installée à l'horizontale, ou de gauche à droite si elle est installée à la verticale.

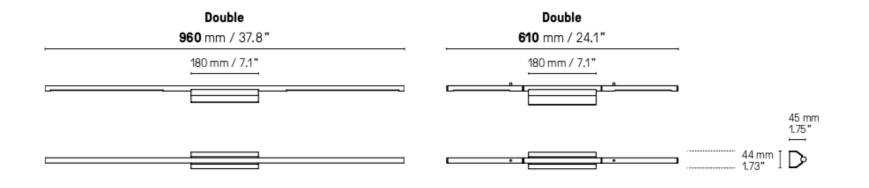
The wall light is adjustable in 2 ways. The front LED bar can be spinned around to diffuse the light in any direction and the rectangular frame can be flipped up and down when the light is positioned horizontally, and side to side when positioned vertically.



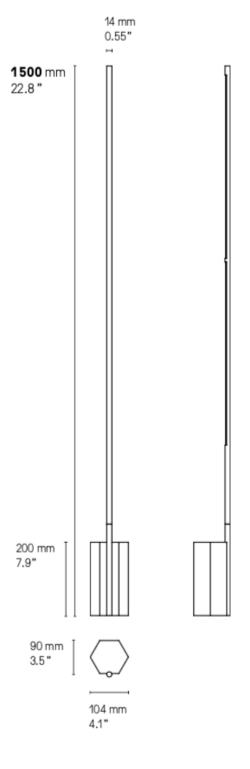


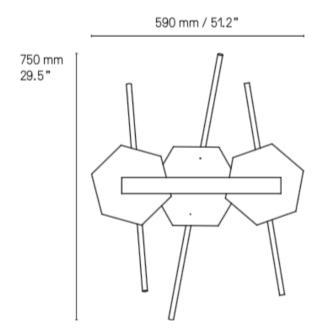


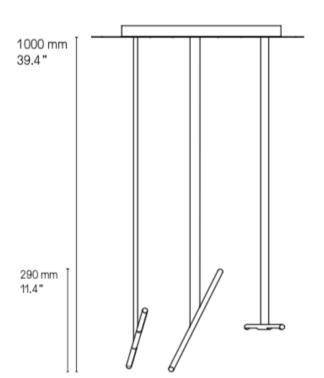


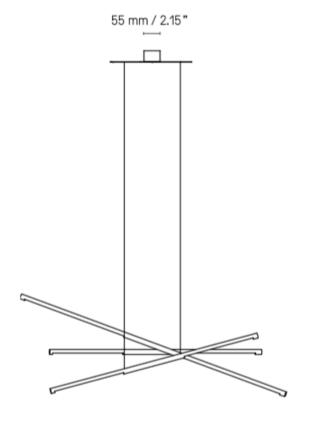












ABAT-JOURS - LAMPSHADES



Drop Paper® 100



Chinette blanche White chinette



Drop Paper® 101



Chinette noire Black chinette



Drop Paper® 103



Duke Duke

CÂBLES - CABLES



Tissu noir Black textile



Tissu or Gold textile

VERRERIE - GLASS



Opale Opal



Opale et écaille Opal and patterned



Claire et écaille Clear and patterned

NUANCIER - FINISH OPTIONS



LAITON - BRASS

1 Laiton satiné

@ Graphite satiné

SB Satin brass

SG Satin graphite

3 Nickel satiné

Cuivre satiné SC Satin copper

5 Laiton poli

SN Satin nickel

6 Graphite poli

PB Polished brass

PG Polished graphite

Nickel poli

Cuivre poli

PN Polished nickel

PC Polished copper

TECHNICAL ADVICE

The technical characteristics provided in this document are for information purposes only and are subject to change, due to permanent evolution of LED technology.

All dimensions are approximate and may vary slightly.

LIGHT BULBS

Use only the type of light bulb and maximum wattage shown otherwise you may damage the light fitting. Failure to use the correct light bulb and wattage will affect the warranty.

CARE INSTRUCTIONS

Wipe with a soft cloth —do not use any cleaning products. All our light fittings are lacquered to ensure the longevity of the product— under no circumstances use detergents or solvents.

The company reserves the right to modify its products at any time without notice.

